



## RYCO OIL FILTER

## R2620P & R2620PST

## TOYOTA COROLLA, 2ZR-FE ENG. 01/2006 ../on

- 1 Remove housing cap and drain left over oil. Refer to FIG.1
- 2 Remove element from cap, remove "O"ring from groove, check there is no seal in "A". Refer to FIG.2
- 3 Areas shown to be cleaned prior to assembly. Refer to FIG.3
- 4 Clean mating thread on cap, apply coating of oil to large "O" ring and fit in groove, install new element into cap and screw into housing body, by hand then tighten to 25±5Nm. Apply coating of oil to small "O" ring and fit into groove, replace cover plate and tighten to 12,5±2,5Nm. Fill sump with oil and run engine for 3 minutes and check for leaks.
- 5 Dispose of used filter.

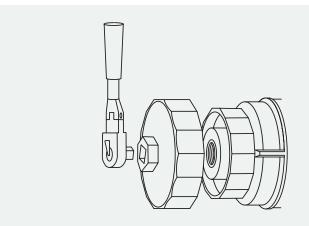


FIGURE 1

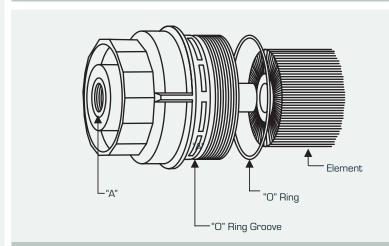


FIGURE 2

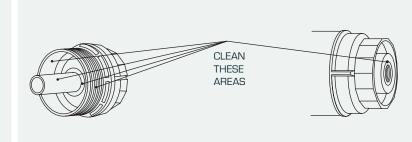


FIGURE 3

